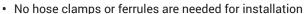
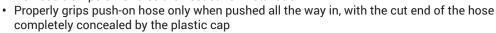
Push-On Hose Barb Fittings

Application

· Intended for use with Lok-On (push-on style) hose only

Features





Female 45° SAE/37° JIC Swivel x Hose Barb



plastic cap



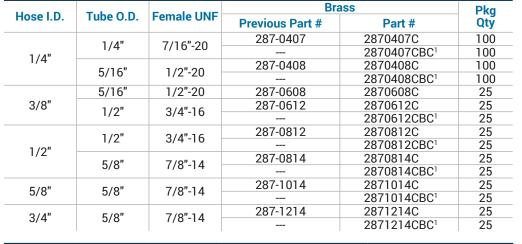
brass cap



stainless steel

brass

303 stainless steel



Hose I.D.	Tube O.D.	Female UNF	303 Stainless Steel	
			Previous Part #	Part #
1/4"	1/4"	7/16"-20	287-0407SS	2870407SS
1/2"	1/2"	3/4"-16	287-0812SS	2870812SS
¹ Brass cap o	on CBC part n	umbers		

Female 37° JIC Swivel x Hose Barb

Hose I.D.	Tube O.D.	Female UNF	Brass		Pkg
			Previous Part #	Part #	Qty
1/4"	3/8"	9/16"-18	288-0409	2880409C	50
				2880409CBC1	50
5/16"	3/8"	9/16"-18	288-0509	2880509C	50
3/8"	3/8"	9/16"-18	288-0609	2880609C	50
				2880609CBC1	100
1/2"	3/8"	9/16"-18	288-0809	2880809C	25
3/4"	0.74"	1 1/16" 10 2	288-1217	2881217C	10
	3/4"	1-1/16"-12 ²		2881217CBC1	10
1″	1"	1-5/16"-12 ²	288-1621	2881621C	10

Hose I.D.	Tube O.D.	Female UNF	303 Stainless Steel		
			Previous Part #	Part #	
3/8"	3/8"	9/16"-18	288-0609SS	2880609SS	
3/4"	3/4"	1-1/16"-12 ²	288-1217SS	2881217SS	
1"	1"	1-5/16"-12 ²	288-1621SS	2881621SS	

² UN Thread

Female 37° JIC / 45° SAE Swivel x 90° Elbow

Hose I.D.	Tube O.D.	Female UNF	Plated Steel		Pkg	
			Previous Part #	Part #	Qty	
1/4"	1/4"	7/16"-20	289-0407	2890407C ²	25	
1/4			289-0407SAE	2890407CSAE1	25	
3/8"	3/8"	2/0" 2/0"	9/16"-18	289-0609	2890609C ²	25
		5/8"-18	289-0610SAE	2890610CSAE ¹	25	
1/2"	1/2"	3/4"-16	289-0812	2890812C ²	25	
3/4"	3/4"	1-1/16"-12 ³	289-1217	2891217C ²	25	

¹ Notch in nut for SAE identification

- ² JIC only, may substitute dual angle
- ³ UN thread

